SET by bürotime

technical document



SET

Mobility in office life...



bürotime design team

"Set explicitly differs from other work desks with its human-oriented design that puts the concept of healthy office environment as the focus point. Its stylish design that is equipped with advanced technology details offers a more mobile living space in offices, while its telescopic leg details that can ascend and descend allow the user to adjust desk height or work while standing."

product family _____





digital memory - T shaped leg - melamine digital memory - T shaped leg - softpan





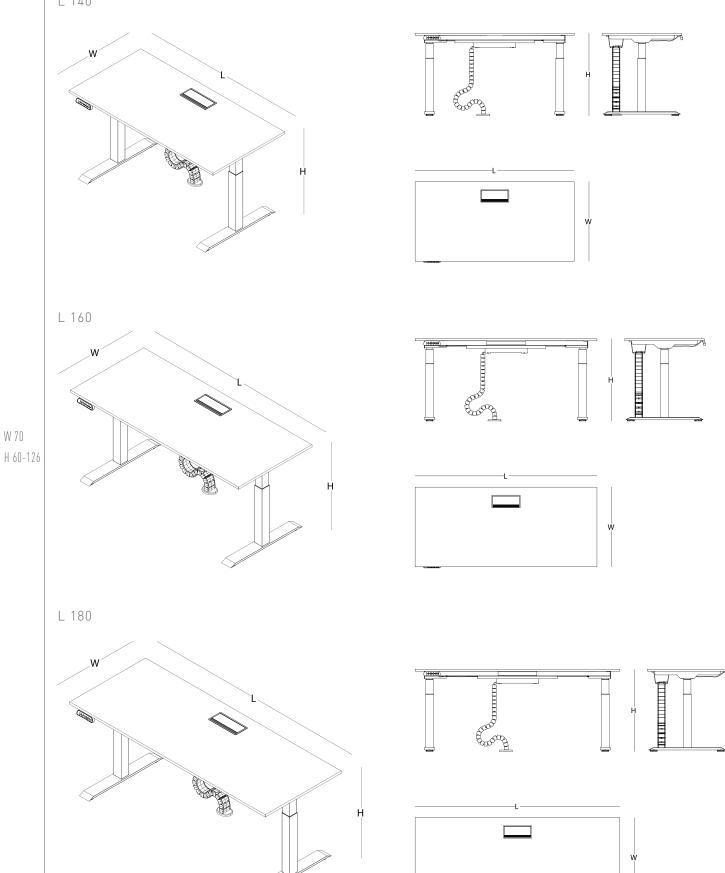
meeting desk digital memory - T shaped leg - melamine

meeting desk digital memory - T shaped leg - softpan



digital memory - T shaped leg - melamine / softpan L 140

W 70





Designed with a sensitive point of view towards the immobility problem in office life, Set creates ergo-dynamic workspaces for its user with complementary products, such as curtain, felt aminated panel and high storage units.

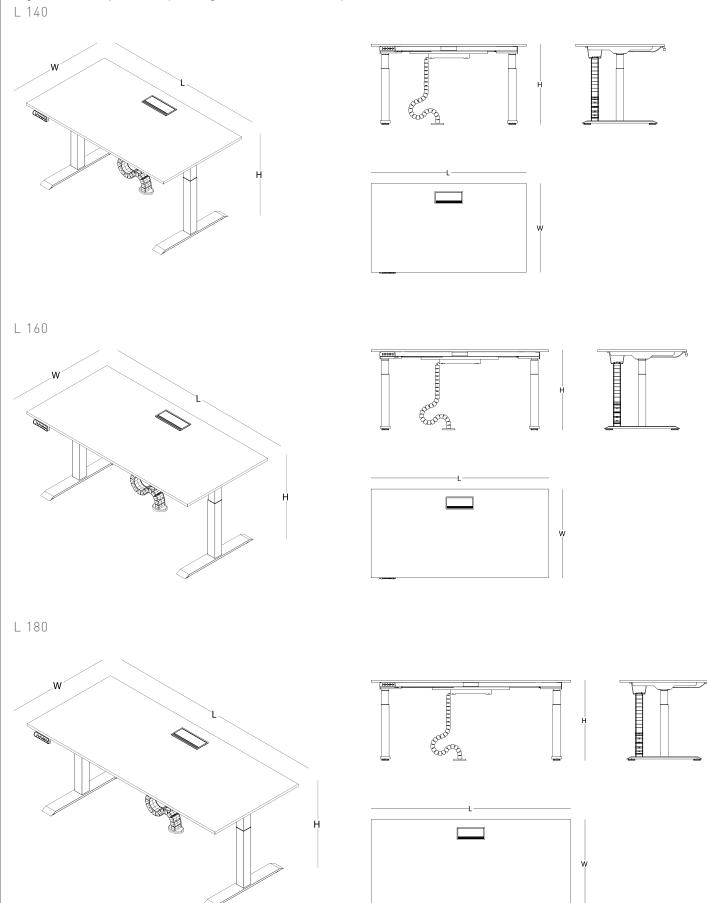






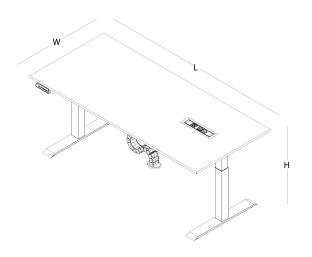
digital memory - T shaped leg - melamine / softpan L 140

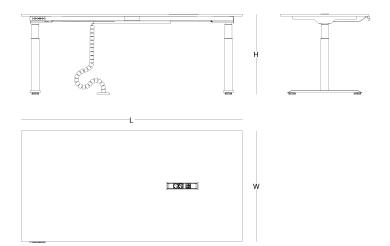
W 80 H 60-126



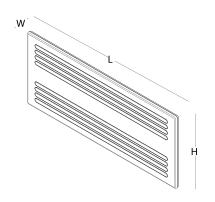
size cha	· rc +	
SI/HIII	111	

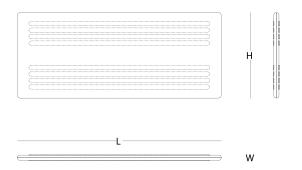
meeting desk with digital memory - T shaped leg - melamine/ softpan W 100 L 200 H 60-126






panel W 2 L 140 H 58





color options _____

softpan



melamine



metal

